TOTAL SOLUTION







Exceeding Expectations at Every Opportunity

Since 1954, YCM machine tools have been recognized worldwide for superior precision, outstanding reliability and exceptional rigidity. Today there are more than 70 makes and models fulfilling the industry's diverse requirements.



International sales and service network Serving the world since 1954











Flexible manufacturing system



Quality control



Indoor temperature strictly controlled



Research and development



Latest advanced research and development technical center



Company Profile

Year Founded Since 1954
President Richard Chen
Capital Registered NT\$566,780,000

Factory Area 158,400m²

Employees 800

Main Facilities Foundry, Machining Shop & Assembly Factories

Main Products Vertical Machining Centers,

Double Column Vertical Machining Centers,

Horizontal Machining Centers,

CNC Lathes

Awards & Certificates ISO 9001, ISO 14001,

CE, MD MIL-I-45208,

Symbol of Excellence, etc.

1954. YEONG CHIN Iron Works, our forerunner, was founded to manufacture packing machines.

1973-1975. Further expanded facility and acquired new production equipment; capital increased to NT\$70,000,000; P.C.-Controlled YCM-PU5 produced; market expanded to America, Europe, and South Africa.

1981. Phase II construction of the new manufacturing facility completed; acquired DIXI Precision Jig Boring Machine from Switzerland and Three-coordinate measuring machine from England; YCM-VMC-86A bed type machining center successfully developed; IBM System 34 computers installed in the computer Center; Multifunctional Milling awarded symbol of distinction by the National Bureau of Standards.

1982. YCM-30 and YCM-60 knee-type milling machines produced; YCM-VMC-60A vertical milling machine began its production; digital controlled knee-type vertical milling machine and knee-type vertical-horizontal milling machine awarded symbol of distinction by the National Bureau of Standards; "Main Spindle Cooling System" patented in Taiwan (#17572) and in the United States (#4422498).

1984. Received "Outstanding Product Design Award" from China External Trade Development Council, Republic of China; began production and marketing of YCM-VMC-72A machining centers.

1985-1986. Received "Outstanding Product Design Award" for NCL-8 from China External Trade Development Council; received "New Product R & D Award" from National Association for Industries.

1988. At the First New Products of R&D and Innovation Competition, YCM-4VS received the highest ranking for non-NC milling machine category, YCM-180U received the highest ranking for NC milling machine category, and YCM-180HVA received "Honorable Mention".

1989. Received "Outstanding Products of Original Award" in the 1989 Taipei International Machine Tools Show.

1990. Received "Honorable Mention" in the Non-NC milling machines category.

1991. YCM-79HVA and 90HVAR developed; received the honor of being an "Excellent Company" in the 1991 Taipei International Machine Tools Show; 70HVA developed as a new product; new five-face CNC milling machine and Flexible Manufacturing System(FMS)installed.

1992. YCM-180HV received "Superior Award" at the Third Products R&D and Innovation Contest.

1998. YCM-90HVAR awarded "Product Excellence" in the National Image Competition; Aviation Department inaugurated; YCM-VMC-1100A successfully developed.



- 1994. YEONG CHIN became the first machine tools company in Taiwan to pass the ISO-9001 audition conducted by the Bureau of Commodity Inspection & Quarantine, Ministry of Economics, thus assuring international quality standard; with the assistance of PMC, YEONG CHIN applied for CE-MARK.
- 1995. Received various awards at the Fourth New Product of R&D and Innovation Competition:YCM-VMC-1100A ranked "Superior" for the CNC machine category, YCM-CNC-50 received "Honorable Mention" for the NC milling machines category.YCM-VMC-1100A awarded "Superior Product Design Award" from the China External Trade Development Council, Ministry of Economic Affairs. YCM-V96A awarded "New Product Development Award" by the National Association for Industries. Successfully developed YCM-H800 and V96A.
- 1996. Developed the YCM-V168A, YCM-TC-26 and launched into production. Started spherical design of sheet-metal covers on the YCM-V168A, V135A Series. Developed the PC-Based PC-NC control and exhibited the prototype at the IMTS '96
- 1997. The 1st Yeong Chin Overseas Dealers Conference was held in Taipei, while participated in TIMTOS '97 and announced new developed products, V105A/10000rpm/Gear Box, TC-26 and 70HVA...,etc. Started introducing the Environmental Management System, and leading ahead all the other Taiwanese machine tools builders, awarded ISO 14001 Certificate by TUV Rheinland. Established YCM Technical Center in Malaysia.
- 1998. Large travel vertical machining center developed. FV56T/12,000rpm prototype and V218B were exhibited at the Taipei Int'l Mold & Die Show, as well as at IMTS '98.New assembly shop was under constructing. Launched official website to start connecting the world with internet.
- High Speed, High Power serial vertical machining centers developed, FV56T, FV56A, FV85A and FV102A with unique Isolated Direct Drive(IDD)spindle. Developed and announced the TCR-26 CNC turning center with C-axis and milling tools turret, TC-36W, H500A with B axis, HV2610B, V105A with 20,000rpm motorized spindle. All these machines were exhibited at TIMTOS '99. The 2nd Yeong Chin Overseas Dealers Conference was held at Taichung, while the new assembly shop was inaugurated just before the TIMTOS. Participated in EMO '99-Paris, V146B, FV85A, FV56A/APC TC-26L, TC-36 and H500A with B-axis were exhibited. Founder, Mr. C. S. Chen passed away of heart attack, Mr. J. H. Chen succeeded Chairman.
- 2000. Largely deployed high speed motorized spindle up to 30,000rpm on the FV series high speed high power machining centers, which helps step into a Total Solution era for mold & die industries and machining applications.H500B with BT50 IDD spindle of 10,000rpm was developed and launched to production. The FP series High Speed Gantry Type machining centers were developed, prototypes FV100A and FP120A exhibited at the Taipei Int'l Mold & Die Show and IMTS respectively.
- 2001. New developed products, FP100A, V158B and FV56A/T awarded "Certificate of Excellence", and "Good Design Product ", V105A, H500A, FV56A/T, FP100A. High Speed Travel Column vertical machining center TCV41A and Powerful High Performance turning center TCR25A developed, and made their worldwide debut at the EMO '01.

- CHIN Solution Day event was held successfully in early March; then, the newly developed V106A vertical machining center,AI NANO HPCC on the FP100A with FANUC 18i-M and other High Speed advanced mold & die machining functions were announced.
- 2003. Start renewal project of manufacturing facilities. Re-define and integrate the updated products lineup, and complete new products development; FP66A, MV66A, MV76A, TCV51A, and RV105A are officially introduced to the market, and exhibited in the TIMTOS 2003, and the relevant international exhibitions.
- 2004. Launch campaign to celebrate the 50th anniversary with new vision, mottos, and a series of events.
 - D05. Launched new GT series CNC lathe, and High Speed High Precision mold & die vertical machining center FP55A with advanced linear motor drive technology, together with new version machining solution package, i-OPERATION plus; exhibited in TIMTOS '05, and relevant international show fairs. FP55A received "Award of Excellence" of NC machine tool category in TIMTOS '05 "Innovative R&D Products Forum".
- 2006. Officially launched DCV Series of large size double column machining centers and exhibited at relevant international shows. Participating the JIMTOF '06 held in Tokyo. Launched new edition of internet services, URL http://www. YCMCNC.com.
- On The brand new High Speed, High Precision horizontal machining center, H630B, equipped the Dual Drive Technology made its great debut in EMO '07. Meanwhile, the new developed products, NSV66A, NT-2000SY, FX350A are also officially introduced to the Int'l market. YCM Engineer Center was facilitated in house to integrate resources of R&D, after service, and manufacturing.
- 2008. YCM keeps making progress by going through YCMPS. In 2008, YCM honorably got two patents, "Three-In-One Assembly Wagon" and "Dust Collector for Modeling Machine."
- 2009. YCM happily celebrated her 55th anniversary with the opening of her solar energy powered Corporate Building.
- 2010. As part of YCM's globalization path, YCM opened YCM Americas, Inc. in the United States to further improve customer satisfaction and provide better support to customers throughout the North America, Central America and South America.
- 2011. YCM achieved the qualification and was awarded 「TPM (Total Productive Management) Excellence, Category A 」 certified by the JIPM (Japan Institute of Plant Maintenance), the very first Taiwan machine tool manufacturer to ever receive such an award.

 Assembly Plant III construction completed.

Assembly Plant III construction completed. Hosted the 2011 M-Team 2nd Annual Achievement Conference.

- 2012. Hosted "Open House" YCM factory tour at YCM Headquarters to display new technologies.
- 2013. Hosted YCM Dealer Meeting in America to provide U.S. agents with a platform for services and information exchange.
- 2014. Foundry & Assembly Plant IV Expansion Project
- 2015. NFP 500A-5AX won "Award of Eminence" in Machining Center category of 12th Awards Ceremony of the Taiwan Machine Tool Industry Awards for Excellence in Research & Innovation.
- 2016. Grandly held Open House, presenting the model of "Smart Factory" Established Vietnam Office for prompt and excellent service.







NTV Series



TV Series
TV 116B, TV 146B, TV 158B,TV 188B,
TV 2110B, TV 2610B

NMV Series NMV 76A, NMV 106A

WV Series WV 108A/B

DV Series DV 30T, DV 60T

NSV Series NSV 66A/AM, NSV 102A/AM, NSV 156A/AM

TCV Series
TCV 2000A, TCV 3000A, TCV 4500B,
TCV 2300A-4A, TCV 3000A-4A,













5-Axis Vertical Machining Centers

NFX Series NFX 380A


Double Column Vertical Machining Centers

NDC Series
NDC 2016B, NDC 3016B, NDC 4016B,
NDC 3022B, NDC 4022B,
NDC 2018B-AHC, NDC 3018B-AHC, NDC 4018B-AHC

DCV Series
DCV 2012A/B, DCV 3016B, DCV 4016B,
DCV 3021B, DCV 4021B, DCV 3025B,

DCV 3021B, DCV 4021B, DCV 3025B, DCV 4025B, DCV 4035B, DCV 4030B-5AX, DCV 4030B-5AF, DCV 2018A-5AX, DCV 3018A-5AX, DCV 4018A-5AX, DCV 5021B, DCV 5025B, DCV 5030B, DCV 6035B













Horizontal Machining Centers

NH Series
NH 500A, NH 630B, NH 800B

CNC Lathes

18

NT Series
NT-2000Y/SY, NT-2500Y/SY, NT-2000SY2

TC Series
TC-16A/MA/LA/LMA/B/MB/LB/LMB,
TC-26, TC-26L, TC-36, TC-36W,
TC-46, TC-46/M

NTC Series
NTC-1600/M/Y/L/LM/LS/LY/LSY,
NTC-2000/M/Y/L/LM/LS/LY/LSY

GT-200A/B/MA, GT-250A/B/MA, GT-300A/B/MA/LB, GT-380A/B/LA/LB








NXV 600A

NXV 1020A/AM



NXV 1680A

	NXV600A	NXV1020A NXV1020AM	NXV1380A	NXV1680A
Table Size (APC)	700 x 420mm 27.6" x 16.5" (560 x 410mm) (22.05" x 16.14")	1,120 x 520mm 44.1" x 20.5"	1,430 x 760mm 56.3" x 29.9"	1,730 x 760mm 68.1" x 29.9"
X-axis Travel	600mm 23.6"	1,020mm 40.2"	1,330mm 52.4"	1,630mm 64.2"
Y-axis Travel	410mm 16.1"	520mm 20.5"	762mm 30"	762mm 30"
Z-axis Travel	450mm 17.7"	540mm 21.3"	700mm 27.6"	700mm 27.6"
Spindle Speed	12,000 rpm (15,000 rpm) 12,		pm (15,000 rpm)	
Spindle Taper		BBT40		
Max. Spindle Power (opt.)	18.5kW (18.5kW) 2	5HP (25HP)	18.5kW (30kW	() 25HP (40HP)
Tool Magazine Capacity (opt.)	24T 24T (30/40T)		24T (30	/48/60T)
Machine Weight (APC)	3,000kg 6,614 lb 3,830kg 8,444 lb	5,350kg 11,795 lb	10,500kg 23,149 lb	11,000 kg 24,251 lb

NXV Series

• FP/NFP Series

	NXV16803
Table Size	1,730 x 860mm 68.1" x 33.9"
X-axis Travel	1,630mm 64.2"
Y-axis Travel	860mm 33.9"
Z-axis Travel	762mm 30"
Spindle Speed	6,000 rpm (10,000 rpm)
Spindle Taper	BT50 (BBT50)
Max. Spindle Power (opt.)	18.5kW (22kW) 25HP (30HP)
Tool Magazine Capacity (opt.)	32T (40T)
Machine Weight	15,500kg 34,171 lb

The manufacturer reserves the right to modify the design, specifications, mechanisms, etc. to improve the performance of the machine without notice. All the specifications shown above are just for reference.
 The appearance of the machines will be diverse due to different model and selectivity of accessories.



NXV 1680B



NFP66A



FP100A

	FP66≜	NFP66A	FP100A		
Table Size (APC)	800 x 510mm 31	.5" x 20.08"	1,200 x 700mm 47.24" x 27.56"		
X-axis Travel	660mm 2	5.98"	1,020mm 40.16"		
Y-axis Travel	510mm 2	0.08"	710mm 27.95"		
Z-axis Travel	400mm 1	400mm 15.75"			
Spindle Speed (opt.)	16,000rpm (20,000/30,000rpm)	24,000rpm (40,000rpm)	16,000rpm (20,000rpm)		
Spindle Taper	BBT40 (BBT40/BBT30)	HSK A63 (HSK E40)	BBT40		
Max. Spindle Power (opt.)	22kW (22/11kW) 30HP (30/15HP)	22.5kW (7.5kW) 30HP (10HP)	22kW 30HP		
Tool Magazine Capacity (opt.)		***************************************			
Machine Weight (APC)	8,000kg <mark>17</mark>	10,500kg 23,148 lb			

^{1.} The manufacturer reserves the right to modify the design, specifications, mechanisms, etc. to improve the performance of the machine without notice. All the specifications shown above are just for reference. 2. The appearance of the machines will be diverse due to different model and selectivity of accessories.






FV102A-APC

	FV50T	FV56T	FV102A-APC
Table Size (APC)	650 x 400mm 25.59" x 15.75"	700 x 420mm (560 x 410mm) 27.56" x 16.53" (22.04" x 16.14")	1,000 x 480mm 39.37" x 18.9"
X-axis Travel	500mm 19.69"	560mm 22.05"	1,020mm 40.16"
Y-axis Travel	400mm 15.75"	410mm 16.14"	520mm 20.47"
Z-axis Travel	300mm 11.81"	450mm 17.72"	540mm 21.26"
Spindle Speed (opt.)	10,000rpm (15,000rpm)	15,000rpm	10,000rpm (12,000/15,000rpm)
Spindle Taper	BBT30	BT30	BBT40
Max. Spindle Power (opt.)	7.5kW (3.7kW) 10HP (5HP)	3.7kW 5HP	15kW 20HP
Tool Magazine Capacity (opt.)	16T (21T)	16T (20T)	24T (30T)
Machine Weight (APC)	2,400kg 5,280 lb	2,800kg (3,630kg) 6,173 lb (8,003 lb)	6,360kg 14,021 lb

^{1.} The manufacturer reserves the right to modify the design, specifications, mechanisms, etc. to improve the performance of the machine without notice. All the specifications shown above are just for reference.

2. The appearance of the machines will be diverse due to different model and selectivity of accessories.

• NTV Series • TV Series







TV116B (opt. APC)

TV146B

	NTV158A	NTV158	TV146	TV116 <mark>5</mark>
Table Size (APC)	1,650 × 760mm	64.96" x 29.92"	1,500 x 600mm 59.06" x 23.62"	1,200 x 600mm (1,200 x 560mm) 47.24" x 23.62" (47.24" x 22.05")
X-axis Travel	1,530mn	n 60.24"	1,400mm 55.12"	1,100mm 43.31"
Y-axis Travel	762mı	m 30"	620mm 24.41"	600mm 23.62"
Z-axis Travel	700mm	27.56"	630mm 24.8"	
Spindle Speed (opt.)	12,000rpm (15,000rpm)	10,000rpm (15,000rpm)	6,000rpm (10,000rpm)	
Spindle Taper	BBT40	BBT50 (HSK A100)	BT50 (BBT50)	
Max. Spindle Power (opt.)	22kW (22kW) 30HP (30HP)	22kW (30kW) 30HP (40HP)	18.5kW (22kW) 25HP (30HP)	
Tool Magazine Capacity (opt.)	24T (30/40T)	24T (32/40T)	24T (32/40T)	
Machine Weight (APC)	14,170kg 31,239 lb	15,500kg 34,171 lb	12,300kg 27,117 lb	11,200kg (12,050kg) 24,692 lb (26,565 lb)



TV158B TV188B



TV2110B/2610B

	TV158	TV1883	TV21103	TV2610B	
Table Size	1,700 x 860mm 66.93" x 33.86"	2,000 x 860mm 78.74" x 33.86"	2,300 x 1,020mm 90.55" x 40.16"	2,800 x 1,020mm 110.24" x 40.16"	
X-axis Travel	1,500mm 59.06"	1,800mm 70.87"	2,100mm 82.68"	2,600mm 102.36"	
Y-axis Travel	860mm	33.86"	1,020mr	n 40.16"	
Z-axis Travel	750mm	29.53"	762mm 30"		
Spindle Speed (opt.)	6,000rpm (10,000rpm)				
Spindle Taper		BT50(E	BBT50)		
Max. Spindle Power (opt.)	18.5kW (22kW) 25HP (30HP) 22kW 30HP				
Tool Magazine Capacity (opt.)	24T (32/40T)				
Machine Weight	18,000kg 39,683 lb	20,500kg 45,194 lb	25,500kg 56,217 lb	26,000kg 57,320 lb	

^{1.} The manufacturer reserves the right to modify the design, specifications, mechanisms, etc. to improve the performance of the machine without notice. All the specifications shown above are just for reference.

2. The appearance of the machines will be diverse due to different model and selectivity of accessories.

• NMV Series





NMV76A





NMV106A

	NMV76 <mark>A</mark>	NMV106A		
Table Size	915 x 560mm 36.02" x 22.05"	1,120 x 600mm 44.09" x 23.62"		
X-axis Travel	762mm 30"	1,020mm 40.16"		
Y-axis Travel	510mm 20.08"	600mm 23.62"		
Z-axis Travel	560mm 22.05"	600mm 23.62"		
Spindle Speed (opt.)	12,000rpm (8,000rpm / 10,000rpm)			
Spindle Taper	BBT40			
Max. Spindle Power (opt.)	18.5kW 15HP			
Tool Magazine Capacity (opt.)	24T (30T)	24T (30 / 40T)		
Machine Weight	5,100kg 11,243 lb	6,500kg 14,330 lb		

^{1.} The manufacturer reserves the right to modify the design, specifications, mechanisms, etc. to improve the performance of the machine without notice. All the specifications shown above are just for reference.

2. The appearance of the machines will be diverse due to different model and selectivity of accessories.



WV108A/B

	WV108 <mark>A</mark>	WV108 <mark>5</mark>			
Table Size	1,300 x 820mm 51.18" x 32.28"				
X-axis Travel	1,120mm 44.09"				
Y-axis Travel	762mm	າ 30"			
Z-axis Travel	700mm 27.56"				
Spindle Speed (opt.)	12,000rpm (15,000rpm / 12,000rpm)	10,000rpm (6,000rpm)			
Spindle Taper (opt.)	BBT40	BBT50 (BT50)			
Max. Spindle Power (opt.)	15kW(15kW / 22kW) 20HP (20 / 30HP) 22kW (18.5kW) 30HP (25HF				
Tool Magazine Capacity (opt.)	24T (30T) 24T (32T)				
Machine Weight	11,000kg 24,251 lb	13,000kg 28,660 lb			

^{1.} The manufacturer reserves the right to modify the design, specifications, mechanisms, etc. to improve the performance of the machine without notice. All the specifications shown above are just for reference.

2. The appearance of the machines will be diverse due to different model and selectivity of accessories.

	DV30T	DV60T		
Table Size	780 x 400mm 30.7" x 15.8"	1,300 x 400mm 51.2" x 15.8"		
X-axis Travel	300mm 11.8"	600mm 23.6"		
Y-axis Travel	350mm 13.8"			
Z-axis Travel	320mn	n 12.6"		
Spindle Speed	20,000 rpm (24,000 / 30,000 rpm)	20,000 rpm (20,000 / 30,000 rpm)		
Spindle Taper	BT30 (BT3	0 / BBT30)		
Max. Spindle Power	9kW (3.7 / 7.5kW) 12HP (5 / 10HP)	9kW (9 / 7.5kW) 12HP (12 / 10HP)		
Tool Magazine Capacity _(opt.)	16T ((20T)		
Machine Weight	3,700kg 8,157 lb	4,000kg 8,818 lb		

The manufacturer reserves the right to modify the design, specifications, mechanisms, etc. to improve the performance of the machine without notice. All the specifications shown above are just for reference.
 The appearance of the machines will be diverse due to different model and selectivity of accessories.



DV30T

NSV Series





NSV66A





NSV156A

	NSV66A	NSV66AW	NSV102A	NSV102AM	NSV156A	NSV156AM
Table Size	840 x 560mm	33.07 x 22.05"	1,120 x 650m	m 44.09 x 25.59"	1,630 x 650n	nm 64.17 x 25.59"
X-axis Travel	660mm	า 25.98"	1,020n	nm 40.16"	1,53	0 60.24"
Y-axis Travel	510mm	າ 20.08"	600m	m 23.62"	650	25.59"
Z-axis Travel	560mm	า 22.05"	600m	m 23.62"	610	24.02"
Spindle Speed (opt.)	12,000rpm (15,000rpm)	12,000rpm (15,000 / 20,000rpm)	12,000rpm (15,000rpm)	12,000rpm (15,000 / 20,000rpm)	12,000rpm (15,000rpm)	12,000rpm (15,000 / 20,000rpm)
Spindle Taper		***************************************	E	3BT40	•	•
Max. Spindle Power (opt.)	22kW	30HP	1 /1	,	, , , , , , ,	22kW (30 / 22kW) 30HP (40 / 30HP)
Tool Magazine Capacity (opt.)	30T (40T)	30T	30T (48 / 60T)	30T	30T (48 / 60T)	30T
Machine Weight	6,500kg	14,330 lb	7,000kg	ງ 15,432 lb	10,000	kg 22,046lb

^{1.} The manufacturer reserves the right to modify the design, specifications, mechanisms, etc. to improve the performance of the machine without notice. All the specifications shown above are just for reference. 2. The appearance of the machines will be diverse due to different model and selectivity of accessories.







TCV4500B

	TCV2000A	TCV3000A	TCV4500 <mark>≣</mark>	
Table Size	2,500 x 520mm 98.43" x 20.47"	3,500 x 800mm137.8" x 31.5"	5,000 x 650mm196.9" x 25.6"	
X-axis Travel	2,000mm 78.74"	3,000mm 118.11"	4,500mm 177.2"	
Y-axis Travel	520mm 20.47"	800mm 31.5"	650mm 25.6"	
Z-axis Travel	540mm 21.26" 800mm 31.5"		500mm 19.7"	
Spindle Speed (opt.)	12,000rpm (1	12,000rpm (15,000rpm)		
Spindle Taper (opt.)	BBT	BBT40		
Max. Spindle Power (opt.)	22kW 3	22kW 30HP		
Tool Magazine Capacity (opt.)	30T (40T) 40T (80T)		30T	
Machine Weight	13,000kg 29,321 lb	24,000kg 52,910 lb	28,000kg 61,729 lb	

^{1.} The manufacturer reserves the right to modify the design, specifications, mechanisms, etc. to improve the performance of the machine without notice. All the specifications shown above are just for reference. 2. The appearance of the machines will be diverse due to different model and selectivity of accessories.

TCV Series • NFX Series



- ±110° Swivel angle (B-axis)
- ø800mm Table Size (C-axis)
- 1,200kg Max. Load on Table (C-axis)
- 33.3/100rpm Max. speed (B/C axis)

TCV3000A-5AX / 5AF

	TCV2300A-4A	TCV3000A-4A	TCV3000A-5AX	TCV3000A-5AF
Table Size	2,780 x 520mm 109.5" x 20.47"	3,500 x 800mm 137.8" x 31.5"		"
X-axis Travel	2,300mm 90.6"		3,000mm 118.11"	
X-axis Travel Working in 2 Areas	2 x 800mm 2" x 31.6"	2 x 1,100mm 2" x 43.31"		
Y-axis Travel	520mm 20.47"	800mm 31.5"		
Z-axis Travel	645mm 25.39"	800mm 31.5"		
Spindle Speed (opt.)	12,000rpm (12,000rpm (15,000rpm) (15,0		12,000rpm (15,000rpm)
Spindle Taper (opt.)	BB ⁻	BBT40		BBT40
Max. Spindle Power (opt.)	22kW	25kW (25kW/50kW) 22kW		
Tool Magazine Capacity (opt.)	30T (48T)	40T (80T)		
Machine Weight	13,000kg 28,659 lb	24,000kg 52,910 lb 24,700kg 54,454 lb		,454 lb

^{1.} The manufacturer reserves the right to modify the design, specifications, mechanisms, etc. to improve the performance of the machine without notice. All the specifications shown above are just for reference.

2. The appearance of the machines will be diverse due to different model and selectivity of accessories.

5-Axis Vertical Machining Center

NFX Series

	NFX380A
Table Size/T Slots	ø380/12mm ø14.96"/0.47"
X-axis Travel	700mm 27.56"
Y-axis Travel	520mm 20.47"
Z-axis Travel	480mm 18.9"
A-axis (Tilt)	150° (+30°/ -120°)
C-axis (Rotary)	360°
A/C-axis Feed Rate	33.3rev/min.
A/C Positioning Accuracy	10sec. / 10sec.
A/C Repeatability Accuracy	6sec. / 6sec.
Spindle Speed (opt.)	12,000rpm (15,000rpm)
Spindle Taper	BBT40
Max. Spindle Power (opt.)	22kW (17.5kW) 30HP (13.5HP)
Tool Magazine Capacity	30T (40 / 60T)
Machine Weight	6,200kg 13,669 lb

The manufacturer reserves the right to modify the design, specifications, mechanisms, etc. to improve the performance of the machine without notice. All the specifications shown above are just for reference.
 The appearance of the machines will be diverse due to different model and selectivity of accessories.



NFX380A

Double Column Pertical Machining Center

NDC Series



	NDC 2016	NDC 3016B	NDC 40163	NDC 30223	NDC 4022 <mark>3</mark>		
Table Size	2,000 x 1,500mm 78.74" x 59.06"	3,000 x 1,500mm 118.11" x 59.06"	4,000 x 1,500mm 157.48" x 59.06"	3,000 x 1,800mm 118.11" x 70.87"	4,000 x 1,800mm 157.48" x 70.87"		
X-axis Travel	2,200mm 86.61"	3,200mm 125.98"	4,200mm 165.35"	3,200mm 125.98"	4,200mm 165.35"		
Y-axis Travel		1,600mm 62.99"		2,200m	m 86.61"		
Z-axis Travel		76	2mm 30" (1,016mm 4	0")			
Spindle Speed (opt.)			6,000rpm (10,000rpm)			
Spindle Taper		BBT50					
Max. Spindle Power	26kW 35HP						
Tool Magazine Capacity (opt.)	32T (40/60T)						
Machine Weight	23,000kg 50,706 lb	26,000kg 57,320 lb	29,000kg 63,933 lb	33,500kg 73,854 lb	36,500kg 80,468 lb		

^{1.} The manufacturer reserves the right to modify the design, specifications, mechanisms, etc. to improve the performance of the machine without notice. All the specifications shown above are just for reference 2. The appearance of the machines will be diverse due to different model and selectivity of accessories.







NDC 3018B-AHC

	NDC 2018B-AHC	NDC 3018 <mark>≣-</mark> AHC	NDC 4018B-AHC				
Table Size	2,000 x 1,500mm 78.74" x 59.06"	3,000 x 1,500mm 118.11" x 59.06"	4,000 x 1,500mm 157.48" x 59.06"				
X-axis Travel	2,200mm 86.61"	3,200mm 125.98"	4,200mm 165.35"				
Y-axis Travel		2,200mm 86.61"					
Z-axis Travel		762mm 30" (1,016mm 40")					
Spindle Speed (opt.)		V: 6,000rpm / H: 4,000rpm					
Spindle Taper		BBT50					
Max. Spindle Power		26kW 35HP					
Tool Magazine Capacity (opt.)	40T (60T)						
Machine Weight	26,000kg 57,320 lb	26,000kg 57,320 lb 29,000kg 63,933 lb 32,000kg 70,547 lt					

^{1.} The manufacturer reserves the right to modify the design, specifications, mechanisms, etc. to improve the performance of the machine without notice. All the specifications shown above are just for reference. 2. The appearance of the machines will be diverse due to different model and selectivity of accessories.

nmuleD eldued Pertical Machining Center

• DCV Series



	DCV2012A	DCV2012	DCV3016	DCV4016B	DCV3021
Table Size	2,000 x 1,100m	m 78.74" x 43.31"	3,260 x 1,500mm 128.35" x 59.06"	4,260 x 1,500mm 167.72" x 59.06"	3,100 x 2,000mm 122.1" x 78.7"
X-axis Travel	2,000m	ım 78.74"	3,060mm 120.47"	4,065mm 160.04"	3,060mm 78.74"
Y-axis Travel	1,200m	ım 47.24"	1,600mr	n 62.99"	2,100mm 82.68"
Z-axis Travel (opt.)	600mm 23.6"	762mm 30"	762	2mm (1,016mm) <mark>30"</mark> ((40")
Spindle Speed (opt.)	20,000rpm	10,000rpm	4,50	00rpm (6,000/10,000	lrpm)
Spindle Taper (opt.)	BBT40		BBTs	50	•
Max. Spindle Power			22kW 30HP	•	•
Tool Magazine Capacity (opt.)	24T (30T)	32T (40T)	40T (60T)		40T (60/120T)
Machine Weight	16,000kg 35,242 lb	21,000kg 46,255 lb	31,000kg 68,280 lb 35,000kg 77,092 lb		41,000kg 90,389 lb



±110°/360° Swivel/Rotary angle (B/C axis)

50 rpm/sec. Max. swivel/rotary speed



DCV4030B-5AX

	DCV4021	DCV3025	DCV4025	DCV40353	DCV40303-5AX	
Table Size	4,100 x 2,000mm 161.4" x 78.7"	3,100 x 2,400mm 122.1" x 94.5"	۷	1,100 x 2,400mm 161.4" x	94.5"	
X-axis Travel	4,065mm 160.04"	3,060mm 120.47"		4,065mm 160.04"	•	
Y-axis Travel	2,100mm 82.68"	2,100mm 82.68" 2,500mm 98.43" 3,500mr				
Z-axis Travel (opt.)	762mm 30" (1,016mm 40")				1,016mm 40"	
Spindle Speed (opt.)		4,500rpm (6,000/10,000rpm)				
Spindle Taper (opt.)		BBT50				
Max. Spindle Power		22kW 30HP				
Tool Magazine Capacity _(opt.)	40T (60/120T)					
Machine Weight	44,000kg 97,002 lb	43,000kg 94,798 lb	46,000kg 101,41	2 lb 50,000kg 110,230 lb	58,500kg 128,969	



DCV2018A-5AX

DCV6035B

	DCV40308-5AF	DCV20184-5AX	DCV3018A-5AX	DCV40184-5AX		
Table Size	4,100 x 2,400mm 161.4" x 94.5"	2,000 x 1,500mm 78.7" x 59.1"	3,000 x 1,500mm 118.11" x 59.1"	4,000 x 1,500mm 157.5" x 59.1"		
X-axis Travel	4,065mm 160.04"	2,200 mm 86.6"	3,200mm 126"	4,200mm 165.3"		
Y-axis Travel	3,500mm 137.8"	2,400 mm 94.5"				
Z-axis Travel (opt.)	1,016mm 40"	762mm 30" (1,016mm 40")				
Spindle Speed (opt.)	10,000rpm	18,000rpm				
Spindle Taper (opt.)	HSK A100		HSK A63	•		
Max. Spindle Power	43kW 57.6HP		70kW 94 HP	•		
Tool Magazine Capacity (opt.)	-	40T (60/120T)				
Machine Weight	58,500kg 128,969 lb	26,000kg 57,320 lb	29,000kg 63,933 lb	32,000kg 70,547 lb		


	DCV5021	DCV5025	DCV5030	DCV6035		
Table Size	5,000 x 2,000mm 196.8 x 78.74"	5,000 x 2,400mr	6,000 x 2,400mm 236.2" x 94.5"			
X-axis Travel		5,200mm 204.7"		6,200mm 244.1"		
Y-axis Travel	2,100mm 82.68"	2,500mm 98.4"	3,000mm 118.1"	3,500mm 137.8"		
Z-axis Travel (opt.)	7	762mm 30" (1,016mm 40")				
Spindle Speed (opt.)		4,500rpm (6,00	00/10,000rpm)			
Spindle Taper (opt.)		BB ⁻	Γ50			
Max. Spindle Power		22kW 2	29.5HP			
Tool Magazine Capacity (opt.)	40T (60/120T)					
Machine Weight	50,000kg 110,230 lb	53,000kg 116,844 lb	55,000kg 121,253 lb	64,500kg 142,197 lb		

^{1.} The manufacturer reserves the right to modify the design, specifications, mechanisms, etc. to improve the performance of the machine without notice. All the specifications shown above are just for reference. 2. The appearance of the machines will be diverse due to different model and selectivity of accessories.

Horizontal Machining Center




NH 500A



NH 630B

NH 500A-6PC



NH 800B

	NH500 <u>A</u>	NH630 <mark>=</mark>	NH800 <mark>3</mark>
Table Size	500 mm x 500 mm 19.7" x 19.7"	630 x 630mm 24.8" x 24.8"	800 x 800mm 31.5" x 31.5"
X-axis Travel	800 mm 31.5"	1,050mm 41.34"	1,300mm 51.18"
Y-axis Travel	730 mm 28.74"	850mm 33.46"	1,100mm 43.31"
Z-axis Travel	800 mm 31.5"	850mm 33.46"	1,100mm 43.31"
Spindle Speed (opt.)	15,000 rpm (20,000 rpm)	10,000rpm (8,000rpm)	10,000rpm (8,000rpm)
Spindle Taper	BBT40	BBT50	BBT50
Max. Spindle Power	37 kW (22.5 kW) 50 HP (30HP)	45kW (55kW) 60HP (74HP)	45kW (55kW) 60HP (74HP)
Tool Magazine Capacity (opt.)	60T (120T)	40T (60/120/183/243/273T)	40T (60T)
Machine Weight	13,490 kg (14,390 kg) 29,740 lb (31,724 lb)	24,000kg 52,910 lb	26,000kg 57,320 lb

^{1.} The manufacturer reserves the right to modify the design, specifications, mechanisms, etc. to improve the performance of the machine without notice. All the specifications shown above are just for reference.

2. The appearance of the machines will be diverse due to different model and selectivity of accessories.

CNC Lathe

NT Series



NT-2000Y/SY

NT-2000SY2

	NT-2000 Y	NT-2000 <mark>SY</mark>	NT-2500Y	NT-2500 <mark>\$Y</mark>				
Swing Over Bed	ø1,00	0mm ø39.37" (ø700mm ø	27.56" interference with	cover)				
Swing Over Carriage	ø870	ø870mm ø34.25" (ø700mm ø27.56" interference with cover)						
Max. Turning Diameter		ø350mm	ø13.78"					
X/Z/Y/B-axis Travel	260 / 580 / 100 (±50)mm /— 10.24"/22.83"/3.94"(±2")/-	100 (±50) mm /— 100(±50) / 600 mm 100(±50) mm /— 100(±50) / 780 / 100(±50) mm /— 100(±50) / 780 / 100(±50) /						
Chuck Size (SP1/SP2)	8" / —	8"/ 6"	10"/ —	10"/ 6"				
Spindle Nose (SP1/SP2)	A2-6 / —	A2-6 / A2-5	A2-8 / —	A2-8 / A2-5				
Hole Through Draw Bar (SP1/SP2) (opt.)	ø52mm (ø66mm) / — ø2.05" (ø2.6")/-	Ø52mm (ø66mm) / ø33mm ø2.05" (ø2.6")/1.3"	ø75mm (ø80mm) / — ø2.95" (ø3.15")/-	ø75mm (ø80mm) / ø33mm ø2.95" (ø3.15")/1.3"				
Spindle Power (SP1/SP2)	15kW / — 20HP/-	15kW / 7.5kW 20HP/10HP	22kW / — 30HP/-	22kW / 7.5kW 30HP / 10HP				
Spindle Speed (SP1/SP2)	4,500rpm / —	4,500rpm / 6,000rpm	3,500rpm / —	3,500rpm / 6,000rpm				
Tail Stock Quill Taper (opt.)	MT-4 / Fixed Type (MT-3 / Rotary Type)		MT-4 / Fixed Type (MT-3 / Rotary Type)	—				
Turret Capacity/Type	12T / BMT65							
Machine Weight	6,400kg 14,109 lb	6,500kg 14,330 lb	7,350kg 16,203 lb	7,450kg 16,424 lb				

^{1.} The manufacturer reserves the right to modify the design, specifications, mechanisms, etc. to improve the performance of the machine without notice. All the specifications shown above are just for reference.

2. The appearance of the machines will be diverse due to different model and selectivity of accessories.

	NT-2000 <mark>SY2</mark>
Swing Over Bed	ø615mm ø24.21" (90mm 3.54" end-milling cutter)
Swing Over Carriage	ø520mm ø20.47
Max. Turning Diameter (Turret 1/Turret 2)	Turret 1 : ø300mm ø11.81" / Turret 2 : 300mm ø11.81"(SP1) / ø156mm ø6.14" (SP2)
X/Z/Y/B/E-axis Travel	Turret 1: 170 / 390 / 90(+50/-40)mm / — / — / 6.69"/15.35"/3.54"(+1.97"/-1.57")/-/-
(Turret 1/Turret 2)	Turret 2: 170 / 390 / 90(+50/-40) / 400 / 115mm 6.69"/15.35"/3.54"(+1.97/-1.57") 15.75"/ 4.53"
Chuck Size (SP1/SP2)	8" / 6"
Spindle Nose (SP1/SP2)	A2-6 / A2-5
Hole Through Draw Bar (SP1/SP2)	ø71mm / ø45mm ø2.8" / ø1.77"
Spindle Power (SP1/SP2)	26kW / 11kW 35HP / 15HP
Spindle Speed (SP1/SP2)	4,000rpm / 5,000rpm
Turret Capacity/Type	Turret 1:12T / BMT55 / Turret 2:12T / BMT55
Live Tool Motor	3.7kW 5HP
Max. Live Tool Rotation Speed	100~4,000rpm
Machine Weight	7,500 kg 16,535 lb

^{1.} The manufacturer reserves the right to modify the design, specifications, mechanisms, etc. to improve the performance of the machine without notice. All the specifications shown above are just for reference. 2. The appearance of the machines will be diverse due to different model and selectivity of accessories.

CNC Lathe





TC-16MB

	TC-16A	TC-16MA	TC-16LA	TC-16LMA	TC-16	TC-16MB	TC-16LB	TC-16LME
Swing Over Bed		ø550 mm ø21.65"						
Swing Over Carriage		ø320 mm ø12.60"						
Max. Turning Diameter	ø260 mm ø10.24"	ø230 mm ø9.06"						
X-axis Travel	150 (130+20)mm 5.91" (5.12"+0.79")	177 (115+62)mm 6.97" (4.53"+2.44")	150 (130+20)mm 5.91" (5.12"+0.79")	177 (115+62)mm 6.97" (4.53"+2.44")	150 (130+20)mm 5.91" (5.12"+0.79")	177 (115+62)mm 6.97" (4.53"+2.44")	150 (130+20)mm 5.91" (5.12"+0.79")	177 (115+62)mm 6.97" (4.53"+2.44")
Z-axis Travel	370mm 14.57"	370mm 14.57''	600mm 23.62"	600mm 23.62''	370mm 14.57''	370mm 14.57''	600mm 23.62''	600mm 23.62"
Chuck Size		6	5"	•	8"			
Spindle Nose		A2	2-5		A2-6			
Hole Through Draw Bar		ø52mm	ø2.05''		ø66mm ø2.60''			
Spindle Power				15kW	20HP			
Spindle Speed		5,00	0rpm			4,50	0rpm	
Tail Stock Quill Taper (opt.)	(MT-4 / F	ixed Type)	MT-4 / F	ixed Type	(MT-4 / F	ixed Type)	MT-4 / F	ixed Type
Turret Capacity/Type (opt.)	12T (10T)	12T / VDI30						
Live Tool Motor	_	3.7 kW 4.96 HP						
Live Tool Speed	_	4,500rpm	_	4,500rpm	_	4,500rpm	<u> </u>	4,500rpm
Machine Weight	3,400 kg 7,496 lb	3,450 kg 7,606 lb	3,700 kg 8,157 lb	3,750 kg 8,267 lb	3,400 kg 7,496 lb	3,450 kg 7,606 lb	3,700 kg 8,157 lb	3,750 kg 8,267 lb

^{1.} The manufacturer reserves the right to modify the design, specifications, mechanisms, etc. to improve the performance of the machine without notice. All the specifications shown above are just for reference.

2. The appearance of the machines will be diverse due to different model and selectivity of accessories.

	TC-26	TC-26L	TC-36W	TC-36
Swing Over Bed	ø500mm ø	19.69"	ø690mm ø27.17"	
Swing Over Carriage	ø350mm ø	13.78"	ø510mm ø	20.08"
Max. Turning Diameter	ø470mm ø	18.5 "	ø590mm ø	23.23"
X/Z-axis Travel	250/700mm 9.84"/27.56"	250/1,100mm 9.84"/43.31"	310/700mm 12.2"/27.56"	310/1,250mm 12.2"/49.21"
Chuck Size (opt.)	10" (12	2")	12"	
Spindle Nose	A2-8		A2-8	
Hole Through Draw Bar	ø78mı	m	ø93mm	
Max. Spindle Power	15kW 20)HP	26kW 35HP	
Spindle Speed (opt.)	10"- 4,000rpm (12	2"- 2,500rpm)	2,500rpm	
Tail Stock Quill Taper (opt.)	MT-5, Fixed Type (MT-4, Rotary Type)		MT-4, Rotary Type	
Turret Capacity (opt.)	12T (8T)		12T (8	T)
Machine Weight	4,400kg 9,700 lb	5,500kg 12,125 lb	5,450kg 12,015 lb	7,000kg 15,432 lb

^{1.} The manufacturer reserves the right to modify the design, specifications, mechanisms, etc. to improve the performance of the machine without notice. All the specifications shown above are just for reference 2. The appearance of the machines will be diverse due to different model and selectivity of accessories.



	TC-46			TC-46M				
	1000	1650	2300	3200	1000	1650	2300	3200
Swing Over Bed		ø850mm ø33.5"						
Swing Over Carriage		ø720mm ø28.4"						
Max. Turning Diameter		ø750mr	m ø29.5"			ø730mr	n ø28.7"	
X-axis Travel	405(375+30)mm 1	5.94"(14.76"+1	1.18")	415(365+50)mm 1	6.3" (14.37"+1	.97")
Z-axis Travel	1,000mm 39.4"	1,650mm 65"	2,300mm 90.6"	3,200mm 126"	1,000mm 39.4"	: 1	2,300mm 90.6"	3,200mm 126"
Chuck Size (Standard/Big Bore)		15" (18",21") / 18" (21",24")						
Spindle Nose (Standard/Big Bore)	A2-11 / A2-15							
Hole Through Draw Bar (Standard/Big Bore)		ø117mm / ø165mm ø4.6"/ø6.5"						
Spindle Power		37kW 49.6HP						
Spindle Speed (opt.)		Standard:15":2,000rpm (18":2,000rpm,21":1,700rpm) / Big Bore:18":1,200 rpm (21", 24":1,200 rpm)						
Tail Stock Quill Taper (opt.)	MT-5, Fixed Type (MT-5, Rotary Type)							
Turret Capacity/Type (opt.)	10T (12T) 12T / BMT85							
Live Tool Motor	— 22kW 30HP							
Live Tool Speed	— 3,000rpm							
Machine Weight						15,500kg 34,171 lb		

^{1.} The manufacturer reserves the right to modify the design, specifications, mechanisms, etc. to improve the performance of the machine without notice. All the specifications shown above are just for reference.

2. The appearance of the machines will be diverse due to different model and selectivity of accessories.

	NTC-1600			NTC-2000						
	Short / Long(L)	M/LM	LS	Y/LY	LSY	Short / Long(L)	M / LM	LS	Y/LY	LSY
Swing Over Bed					ø710					
Swing Over Carriage		ø545mm ø21.46"						•••••••••••••••••••••••••••••••••••••••		
Max. Turning Diameter	320 mi	m 12.6"	310 mm 12.2"	320 mm 12.6"	310 mm 12.2"	320 mi	m 12.6"	310 mm 12.2"	320 mm 12.6"	310 mm 12.2"
X-axis Travel	(160+1	75 15) mm 3"+0.59")	160 (155+5) mm 6.3" (6.1"+0.2")	175 (160+15) mm 6.89" (6.3"+0.59")	160 (155+5) mm 6.3" (6.1"+0.2")		75 5) mm 3"+0.59")	160 (155+5) mm 6.3" (6.1"+0.2")	175 (160+15) mm 6.89" (6.3"+0.59")	160 (155+5) mm 6.3" (6.1"+0.2")
Z-axis Travel		650mm '25.59"	570 mm 22.44"	240/570 mm 9.45"/22.44"	570 mm 22.44"	320 / 6 12.6"/		570 mm 22.44"	240/570 mm 9.45"/22.44"	570 mm 22.44"
Y-axis Travel	—	—	—	90 (+50/ 3.54"(+1.9	,	_	—	—	90 (+50/ 3.54"(+1.9	,
B-axis Travel		0 mm ^(*1) 5.59" ^(*1)	650 mm 25.59"	320/ 650 mm ^(*1) 12.6"/ 25.59" ^(*1)	650 mm 25.59"	320/650 12.6"/2		650 mm 25.59"	320/ 650 mm ^(*1) 12.6"/ 25.59" ^(*1)	650 mm 25.59"
Chuck Size (SP1/SP2)	6" / —	6"/—	6" / 6"	6"/—	6" / 6"	8"/—	8"/—	8" / 6"	8"/—	8" / 6"
Spindle Nose (SP1/SP2)	A2-5 / —	A2-5 / —	A2-5 / A2-5	A2-5 / —	A2-5 / A2-5	A2-6 / —	A2-6 / —	A2-6 / A2-5	A2-6 / —	A2-6 / A2-5
Hole Through Draw Bar (SP1/SP2)	ø52mm /	─ø2.05"/-	ø52 /ø45mm ø2.05"/ø1.77"	ø52mm /— ø2.05"/-	ø52 /ø45mm ø2.05"/ø1.77"	ø66mm /	— ø2.6"/-	ø66 / ø45mm ø2.6" / ø1.77"	ø66mm / — ø2.6"/-	ø66 / ø45mm ø2.6" / ø1.77"
Spindle Power (SP1/SP2)	15kW / -	─20 HP/-	15 / 11kW 20 HP/15HP	15 / — 20 HP/-	15 / 11kW 20 HP/15HP	30kW / -	−40 HP/-	30 / 11kW 40 /15HP	30kW / — 40 HP/-	30 / 11kW 40 /15HP
Spindle Speed (SP1/SP2)	6,000rpm / —	6,000rpm / —	6,000/ 6,000rpm	6,000rpm / —	6,000/ 6,000rpm	5,000rpm / —	5,000rpm / —	5,000/ 6,000rpm	5,000rpm / —	5,000/ 6,000rpm
Turret Capacity/Type	12T	12T / BMT55		12T	12T / BMT55					
Live Tool Motor	—	3.7kW 5HP		-	3.7kW 5HP					
Live Tool Speed	_	5,000rpm	4,000rpm	4,000rpm	4,000rpm	_	5,000rpm	4,000rpm	4,000rpm	4,000rpm
Machine Weight		4,320/4,700kg 9,524/10,362lb	, ,	4,720/5,120kg 10,406/11,288lb			4,620/5,020kg 10,185/11,067lb	, 0	5,020/5,420kg 11,067/11,949lb	6,180 kg 13,624lb

Remark(*1): The dimension or data of the servo tail stock. The servo tail stock is an option.

^{1.} The manufacturer reserves the right to modify the design, specifications, mechanisms, etc. to improve the performance of the machine without notice. All the specifications shown above are just for reference. 2. The appearance of the machines will be diverse due to different model and selectivity of accessories.

CNC Lathe





GT-200A/B/MA



GT-250A/MA/B/MB



GT-300 A/LA/MA/LMA/B/LB/MB/LMB

GT-380A/B/LA/LB

	GT-200A	GT-200MA	GT-200 ■	GT-250A	GT-250MA	GT-250	GT-250 <mark>M</mark> ■	
Chuck Diameter	6"		8"	8"		10"		
Swing Over Bed		ø500mm ø19.6	69"	ø550mm ø21.65"				
Swing Over Carriage	ø330mm ø12.99"			ø420mm 16.54"				
Max. Turning Diameter	ø260mm ø10.24"	ø230mm ø9.06"	ø260mm ø10.24"	ø350mm ø13.78"	ø270mm ø10.63"	ø350mm ø13.78"	ø270mm ø10.63"	
X/Z-axis Travel	150/360mm 5.91"/14.17"	177/370mm 6.97"/14.57"	150/345mm 5.91"/13.58"	195/560mm 7.68"/22.05"	230/560mm 9.06"/22.05"	195/515mm 7.68"/20.28"	230/530mm 9.06"/20.87"	
Max. Spindle Power	11kW 15HP			15kW 20HP				
Spindle Nose	A2-5		A2-6	A2-6		A2-8		
Hole Through (draw bar)	ø45mmø1.77"		ø52mm ø2.05"	ø52mm ø2.05"		ø75mm ø2.95"		
Spindle Speed	6,000rpm		4,500rpm	4,500rpm		3,500rpm		
Tail Stock Quill Taper (opt.)	MT-4, Fixed Type		pe	MT-5, Fixed Type (MT-4 Rotary Type)				
Turret Capacity	12T	12T VDI 30	10T	12T	12T VDI 40	10T	12T VDI 40	
VDI Live Tool Motor	—	3.7kW4.96HP	—	—	5.5kW7.38HP	—	5.5kW7.38HP	
VDI Live Tool Speed	—	4,500rpm	—	—	3,000rpm	—	3,000rpm	
Machine Weight	4,210kg 9,281 lb	4,260kg 9,392 lb	4,210kg 9,281 lb	6,000kg 13,228 lb		6,200kg 13,669 lb		

	GT-300A	GT-300LA	GT-300MA	GT-300LMA			
Chuck Diameter	10"						
Swing Over Bed	ø600mm ø23.62"						
Swing Over Carriage		ø450mm	ı ø17.72"				
Max. Turning Diameter	ø440mm	า ø17.32"	ø360mm	ø14.17"			
X/Z-axis Travel	245/712mm 9.65"/28.03"	245/1,262mm 9.65"/49.69"	275/742mm 10.83"/29.21"	275/1,292mm 10.83"/50.87"			
Max. Spindle Power	18.5kW 25HP						
Spindle Nose	A2-8						
Hole Through (Spindle/draw bar)	ø88/ø75mm ø3.46"/ø2.95"						
Spindle Speed	3,500rpm						
Tail Stock Quill Taper (opt.)	MT-5, Fixed Type (MT-4 Rotary Type)						
Turret Capacity	10T 12T VDI						
VDI Live Tool Motor	- 5.5kW 7.38HP						
VDI Live Tool Speed	— 3,000rpm						
Machine Weight	6,950kg 15,322 lb	7,850kg 17,306 lb	6,950kg 15,322 lb	7,850kg 17,306 lb			

	GT-300 <mark>8</mark>	GT-300LB	GT-300MB	GT-300LMB				
Chuck Diameter	12"							
Swing Over Bed		ø600mm ø23.62"						
Swing Over Carriage		ø450mm	ı ø17.72"					
Max. Turning Diameter	ø440mm	ø17.32"	ø360mm	ø14.17"				
X/Z-axis Travel	245/700mm 9.65"/27.56"	245/1,250mm 9.65"/49.21"	275/733mm 10.83"/28.86"	275/1,283mm 10.83"/50.51"				
Max. Spindle Power		18.5kW 25HP						
Spindle Nose		A2-8						
Hole Through (Spindle/draw bar)		ø105/ø91mm ø4.13"/ø3.58"						
Spindle Speed		3,000rpm						
Tail Stock Quill Taper (opt.)		MT-5, Fixed Type (MT-4 Rotary Type)						
Turret Capacity	8T 12T VDI							
VDI Live Tool Motor	- 5.5kW 7.38HP							
VDI Live Tool Speed	-	_	3,000rpm					
Machine Weight	6,950kg 15,322 lb	7,850kg 17,306 lb	6,950kg 15,322 lb	7,850kg 17,306 lb				

	GT-380A	GT-380 <mark>≅</mark>	GT-380LA	GT-380LB					
Chuck Diameter	12"	15"	12"	15"					
Swing Over Bed		ø700mm ø27.56"							
Swing Over Carriage		ø570mm	ø22.44"						
Max. Turning Diameter		ø560mm	ø22.05"						
X/Z-axis Travel	305/715mm 12.01"/28.15"	305/680mm 12.01"/26.77"	305/1,265mm 12.01"/49.8"	305/1,230mm 12.01"/48.43"					
Max. Spindle Power	18.5kW 25HP								
Spindle Nose	A2-8								
Hole Through (Spindle/draw bar)	ø105/ø91mm ø4.13"/ø3.58"								
Spindle Speed	3,000rpm	2,000rpm	3,000rpm	2,000rpm					
Tail Stock Quill Taper (opt.)	MT-5, Fixed Type (MT-4 Rotary Type)								
Turret Capacity	10T								
Machine Weight (approx.)	7,520kg 16,579 lb	7,570kg 16,689 lb	7,980kg 17,593 lb	8,030kg 17,703 lk					



MXP-200 FB/FC

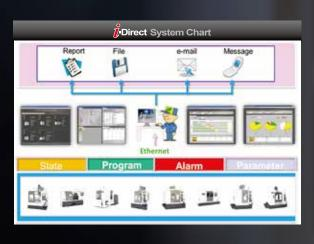
YCM CONTROL

- High Response AC Digital Servo & Spindle Drives with High Definition
- AICC II High Speed High Accuracy with Manual / Auto Switching on/off Machining
- JERK Control Function
- High Rigidity Tapping, Helical Interpolation
- Custom Marco B and Tool Path Graphics
- Manual Guide i with large Screen Display.
- Program File Management for Easy Program Classifying
- USB Interface for Easy Parameters & CNC Programs Transfer
- 512KB Memory
- High Speed Positioning Function (MXP-200FB, opt.)
- Memory Card Program Edit & Operation
- NANO Smoothing Function (opt.)
- 400 Pairs Tool Offset, 1,000 (MXP-200FB 400) Total Registered Programs
- 48 Pairs of Workpieces Coordinate System
- Extended Parts Program Editing (Cut, Copy, and Paste. Maximum 4,000 Characters)



The YCM Production Line Monitoring System i-Direct overcomes the limitations of time and distance. This software provides plant operators with instant production status, including production value, output, standby, alarm time, status display and malfunction records of the machine.

These data could be browsed online and printed. When incidents occur, i-Direct will automatically warn plant operators through e-mail or MMS message. With i-Direct Production Line Monitoring System the plant operators can easily keep track of production statuses regardless of time and distance.





i-Direct Main Page



Single Machine Status Browsing



Production Status Process Record



Plant Operation Status Monitoring



Machine Status Time Record



Production Management Statistics



而 田 廷 田 宏 田 選

Pre-machining Preparation

Intelligent Tool Data Management

Comprehensive tool data management function allows operators to monitor and manage all positions in tool magazine



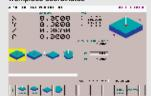
Tool Length Measurement

Graphic measuring interface provides automatic tool length measurement function





Workpiece Coordinate Calculation

Conversational operating window provides convenient and fast setup of workpiece coordinates



RENISHAW GUI System (Conversational Graphic Operating Interface)







Programming



i PATTERN





15 sets of machining cycle program Reduces program input and memory time Graphic interface & conversational command input



CIRCULAR HOLE PATTERN RECTANGULAR HOLE PATTERN (G120 P4) Function



GRID HOLE PATTERN

Machining

High Performance Machining Mode M300

With 5 sets of parameter settings, the users choose the most suitable mode for optimum machining



High Speed Machining Mode M400

Increases drilling and tapping speed, reduces machining time for job shop and precision mold machining



Tool Load Management

Instant tool load monitoring with alarm function




Multi-display Fuction

Displays 4 statuses simultaneously with configurable status display



Tool Life Management

Indicates tool status of each group with tool life alert



Instant Message Alert

Pop-up Alarm Display



Instantly provides troubleshooting procedure

Quick response to alarm

Smart control panel (iPANEL)



Easy to set up and operate important functions

Maintenance


Intelligent Maintenance



Provide users with periodic maintenance options and descriptions

Instantly provide users with maintenance notifications

Counter Function



Allow users to keep count of workpieces with the function of overtime cycle alarm provides easy control over machining cycle time

- 1. Main Counter
- Periodical Counter
 Daily Counter
- 4. Over Cycle Alarm

YCM

ISOLATED DIRECT DRIVE SPINDLE

IDD PLUS

Features

■ Automatic Spindle Cooling System

Effectively dissipates heat generated from long runtime through efficient oil cooled circulation.

Micro Oil-air Lubrication System Consistently injects micro amount of lubricant to spindle bearings for maximizing spindle life.

Highly Reliable Helical Disc Spring Design Ensures optimal spindle balance.

■ Floating Cylinder Design of Tool Clamp/Unclamp System Eliminates unnecessary force on spindle bearings.

Perpetual Pre-load Design Reduces the effect of spindle thermal growth under long spindle runtime.



Spindle thermal growth is minimized with effective isolation of the heat generated by spindle motor from the spindle cartridge.

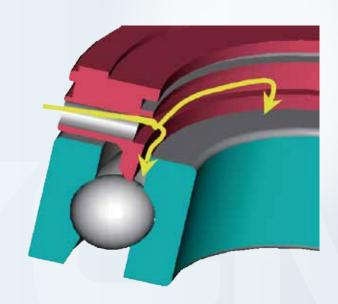
YCM Spindle Features

Micro Oil-air Lubrication System with Hi-lub Technology Directly injects micro amount of lubricant to each spindle bearing. Consistent lubrication prolongs spindle life.

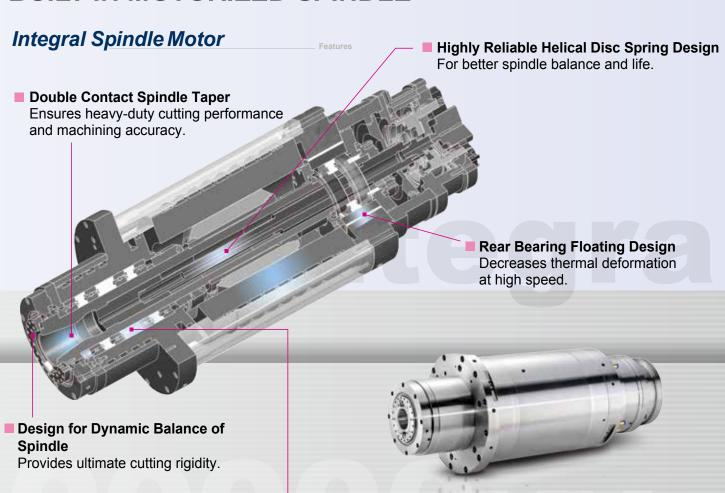
Normal Lube: 0.03~0.1cc/5~8min.

The hi-lub technology is 2.5 times more effective than normal lubrication system.

2.5 times



BUILT-IN MOTORIZED SPINDLE



Micro Oil-air Lubrication System Minimizes thermal deformation and prolongs spindle life. ▲ Integral Spindle Motor 40 Taper: 20,000rpm 30 Taper: 30,000rpm

YCM integral spindle motor design reduces centrifugal force effect and results in low spindle vibration.

The spindle vibration is consistently controlled under 0.4G (ISO 1940), 5 times better than normal belt type spindle design.



Perpetual pre-load design reduces thermal deformation under long runtime.



Floating cylinder design of tool clamp/unclamp system eliminates unnecessary force on the spindle bearings during tool change and prolongs spindle bearing life.

VMC

FP Series High Precision High Performance Die Mold Vertical Machining Center FP66A, FP100A, NFP66A

NXV Seriles High Performance Vertical Machining Center

NXV600A, NXV560A-APC, NXV1020A/AM, NXV1380A, NXV1680A/B

TV Serijes Heavy Duty Vertical Machining Center

TV116B, TV146B, TV158B, TV188B, TV2110B, TV2610B

NTV Serfles High Efficiency T-base Vertical Machining Center NTVA/B

NMV Seriles High Performance High Rigidity Vertical Machining Center NMV76A, NMV106A

WV Serfles Ultra Wide High Performance Vertical Machining Center

NFX Semiles High Performance 5-axis Vertical Machining Center NFX380A

NSV Serfles Ultra High Performance Vertical Machining Center

NSV66A, NSV102A/AM, NSV106A/AM, NSV156A/AM

 ${ t TCV}$ Seriles High Performance Traveling Column Vertical Machining Center TCV2000A, TCV3000A, TCV4500B, TCV2300A-4A, TCV3000A-4A/5AF/5AX

DCV Seriles Advanced Double Column Vertical Machining Center

DCV2012A/B, DCV3016B~6035B, DCV2018A~4018A-5AX, DCV4030B~6030B-5AX, DCV4030B-5AF

NDC Seriles High Performance Double Column Vertical Machining Center

NDC2016B~4016B, NDC3022B~6027B, NDC2018B~4018B-AHC, NDC3022B~6027B-AHC

HMC

NH Seriles High Speed High Precision Horizontal Machining Center NH500A, NH630B, NH800B

NT Seriles High Performance Mill/Turn Center NT-2000Y/SY, NT-2500Y/SY, NT-2000SY2

GT Serijes High Performance Geo Turning Center

GT-200A/B/MA, GT-250A/B/MA/MB, GT-300A/B/LA/LB/MA/MB/LMA/LMB, GT-380A/B/LA/LB

TC Series High Performance High Precision CNC Lathe

TC-16A/B/LA/LB/MA/MB/LMA/LMB, TC-26, TC-26L, TC-36, TC-36W, TC-46, TC-46M

NTC Series High Efficiency CNC Turning Center

NTC-1600/M/Y/L/LM/LS/LY/LSY, NTC-2000/M/Y/L/LM/LS/LY/LSY

STEPLUS

/Direct

Integrated Operation Control System

Spindle Thermal Compensation System

Intelligent Production Management

Automation Solutions






















INTEGRATION AND SOLUTIONS

CNC



YEONG CHIN MACHINERY INDUSTRIES CO., LTD.

No. 888, Sec. 1, Homu Road, Shengang District, Taichung 42953, Taiwan

Tel: +886-4-2562-3211 Fax: +886-4-2562-6479 Web Page: WWW.YCMCNC.com ■ Email: sales@**YCM**CNC.com



